

TEAM 24



J5314 / YT J5314

BODY / INSIDE

# LIGHTWEIGHT **RINK SUIT JACKET**

Features zippered side pockets,

venting at back with reflective

tape on shoulder/sleeves.

tape, elasticated hem and cuffs for comfort, CCM embossed gros grain

Tricot mesh lining with zipper for

post-embellishment access. Inner drop-in pocket with Velcro closure.

Brushed fleece inside collar.



SIZES AD

S - 3XL ΥT 2XS - XL

\$

Strategically positioned embroidered CCM logo provides full front and back embellish-ment zones.

CONTENT

100% Polyester dobby, 145gsm, Film membrane, breathable 3000g/m2/24hr. Repels water and prevents static cling

COLORS Black (12), True Navy (T9)





# LIGHTWEIGHT RINK SUIT PANT



SIZES AD

S - 3XL \$ \$

ΥT 2XS - XL

BODY / INSIDE Features an adjustable waistband with drawcord, zippered pockets, reflective tape at back yoke, auto-lock zipper at hem provides adjustable leg opening, CCM embossed gros grain tape at bottom leg opening.

Tricot mesh and taffeta lining, exposed CCM jacquard elastic waistband.

Strategically positioned embroidered CCM logo.

100% Polyester dobby, 145gsm, Film membrane, CONTENT breathable 3000g/m2/24hr. Repels water and prevents static cling.

COLORS Black (12), True Navy (T9)





#### J5318 / YT J5318

# **MID-WEIGHT JACKET**

Features zippered side pockets, venting with reflective tape at back, elasticated hem and cuffs for comfort, CCM embossed gros grain tape on

BODY / INSIDE

shoulder/sleeves. Polar fleece lining inside collar and body for added warmth, taffeta lining with 80gsm insulation in sleeves, zipper for

post-embellishment access, inner

drop-in pocket with Velcro closure.

SIZES AD S - 3XL \$ ΥT 2XS - XL \$

Strategically positioned embroidered CCM logo

provides full front and back embellishment zones.

100% Polyester dobby, 145gsm, film membrane, CONTENT breathable 3000g/m2/24hr.

Black (12), True Navy (T9) COLORS





# J5320 / YT J5320 **WINTER JACKET**



FIT	REGULAR		
SIZES	AD	S - 3XL	
	YT	2XS - XL	





BODY / INSIDE



T9 TRUE

BODY: Seam to Seam post-embellishment zipper. Zippered pockets, thick rib knit cuffs, reflective tape at back yoke, adjustable hem with bungee and cordlock, adjustable sleeve opening with velcro, detachable hood with zipper (SR only), CCM embossed gros grain tape on shoulder/sleeves.

INSIDE: 200gsm insulation (body/hood), 100gsm insulation (sleeves), microfleece inside collar, post-embellishment zipper, inner drop-in pocket with Velcro closure.

Strategically positioned embroidered CCM logo provides full front and back embellishment zones.

100% Polyester twill with grey film membrane, breathable 5000G/M2/24H, 136GSM CONTENT

Black (12), True Navy (T9), Dark Heather Grey (4B) COLORS







FIT REGULAR SIZES ΑD S - 3XL ΥT 2XS - XL

**BODY**: The new Team Quilted Winter Jacket features multiple easy access embellishment entries. Additional details unclude zippered pockets, packable hood design. The jacket can be packed inside the provided bag and acts like a pillow.

INSIDE: 200gsm Thinsulate insulation. The jacket features a cellphone pocket on the left side of the wearer. Lining is printed with the iconic CCM logo.

Strategically positioned embroidered CCM logo provides full front and back embellishment zones.

100% Polyester Ripstop, 65GSM, DWR (Du-rable Water Repellent) Coating. Thinsulate insulation. SHELL

Black (12), True Navy (T9), Charcoal (19). COLORS

FIT





BODY / INSIDE

BODY /

INSIDE



SIZES ΑD S-3XL ΥT 2XS - XL

**BODY**: Features zippered side pockets, collar and sleeves in stretch tech fleece, elasticated cuffs, drop tail. The jacket is made from 100% recycled fabric and trims.

INSIDE: 100gsm insulation (body)

Strategically positioned embroidered CCM logo provides full front and back embellishment zones.

REGULAR

Body: 100% recycled polyester taffeta ultra-sonic bonding, 160GSM polyfill, 190GSM, 3000MM WR CONTENT Sleeve: 90POLY/10spandex recycled tech fleece, moisture wicking, 255GSM

Black (12), Charcoal (19) COLORS





# FHO4TA / YT FHO4TA TEAM **FLEECE HOOD**

FIT REGULAR SIZES ΑD XS - 2XL ΥT S-XL

DARK HEATHER GREY

INSIDE

Classic laced hoodie. Updated for easy post-embellishments. CCM embroidery. LOGO CCM embroidery

Solid colors: 78% cotton, 22% polyester CONTENT Dark heather grey: 50% cotton, 50% polyester

Black (12), True Navy (T9), Red (05), Dark Heather Grey (4B) COLORS



# SS3756 **SHOWER SANDAL**

Made from lightweight EVA foam in the soles for unparalleled comfort, this BODY quick-dry shower sandal was designed to wear in the locker room.

Printed CCM logo.

#### **SIZES** AD S (7), M (9), L (11), XL (13)

CONTENT Upper 100% polyester / Sole VA foam OTHER MOQ 6 units (same sizes / color) COLOR Black (12)

OSFA



# EB6425 **TEAM DRY BAG**

LOGO

A stylish drawstring bag ideal to store your belongings and stay trendy. Just add your team logo. BODY

Printed CCM logo.

COLOR Black (12)

SIZES

CONTENT 100% PU

2	
ы	
M	
U	
и	





BODY / INSIDE

INSIDE

BODY /

INSIDE

# FH03TA PREMIUM TECH FLEECE **PULLOVER HOODIE**

FIT REGULAR SIZES ΑD XS - 2XL ΥT XS - XL

LOGO

All new premium pullover tech fleece combines a lightweight insulator with a premium look and construction built to travel on and off the bus to the rink and gym featuring front pockets and brushed jersey lined hood.

CCM embroidery.

CONTENT 84% polyester / 12% Rayon / 4% spandex 300GSM

COLORS Black (12), True Navy (T9), Dark Heather Grey (4B)









# FQZ2TB **PREMIUM TECH FLEECE ¼ ZIP HOODIE**

Premium ¼ zip tech fleece combines a lightweight insulator with a premium look and construction built to travel on and off the bus to the rink and gym featuring front pockets and brushed jersey lined hood.

FIT REGULAR SIZES ΑD XS - 2XL ΥT XS - XL

LOGO CCM embroidery

CONTENT 84% polyester/12% Rayon/4% spandex 300GSM

COLORS Black (12), True Navy (T9), Dark Heather Grey (4B)







DARK HEATHER GREY

# FFZ2TA **PREMIUM TECH FLEECE FULL ZIP HOODIE**

Premium full zip tech fleece combines a lightweight insulator with a premium look and construction combines a breathable soft feel with a modern design built to travel on and off the bus to the rink and gym featuring zippered pockets and brushed jersey lined hood.

FIT REGULAR SIZES XS - 2XL AD

XS - XL

ΥT

CCM embroidery.

84% polyester/12% Rayon/4% spandex 300GSM

Black (12), True Navy (T9), Dark Heather Grey (4B) COLORS





DARK HEATHER GREY



BODY / INSIDE

# FCR2TB **PREMIUM TECH FLEECE CREW**

Premium tech fleece crew combines a lightweight insulator with a premium look and construction built to travel on and off the bus to the rink and gym.

FIT	REGULAR		
SIZES	AD	XS - 2XL	
	YT	S - XL	

CCM embroidery.

SHELL 84% polyester/12% Rayon/4% spandex 300GSM

COLORS Black (12), True Navy (T9), Dark Heather Grey (4B)







BODY / INSIDE

BODY /

INSIDE

PCP3TA **PREMIUM TECH FLEECE CUFFED JOGGER** 

All new premium tech fleece cuffed jogger combines a lightweight insulator with a premium look and

construction built to travel on and off the bus to the rink and gym, featuring zippered side pockets

with a silicone dipped waistband drawstring

SIZES

FIT SLIM ΑD XS - 2XL ΥT XS - XL

CCM embroidery.

CONTENT 84% polyester/12% Rayon/4% spandex 300GSM

Black (12), True Navy (T9), Dark Heather Grey (4B) COLORS

# 4B DARK HEATHER GREY





# PLP2TA **PREMIUM TECH FLEECE TAPERED JOGGER**

Premium tech fleece tapered jogger combines a lightweight insulator with a premium look and construction built to travel on and off the bus to the rink and gym, featuring zippered side pockets with a silicone dipped waistband drawstring

FIT REGULAR SIZES AD XS - 2XL ΥT XS - XL

LOGO CCM embroidery.

84% polyester/12% Rayon/4% spandex 300GSM

Black (12), True Navy (T9), Dark Heather Grey (4B)









# FHO2TB **TEAM FLEECE PULLOVER HOODIE**

Your go-to favorite team fleece hoodle for every day. Soft cotton blend with a jersey lined hood featuring cross over front styling and drawcord. Stylized front pockets and fitted rib knit cuffs and bottom hem

FIT	REGULAR		
SIZES	AD	XS - 2XL	
	YT	XS - XL	

CCM embroidery.

Solid Colors 70% cotton / 30% poly Heather Grey 50% cotton / 50% poly CONTENT

Black (12), True Navy (T9), Dark Heather Grey (4B) COLORS







# PFP2TA **TEAM FLEECE CUFFED JOGGER**

These cuffed joggers, feature open side pockets, with an outer self fabric BODY/ INSIDE and inner CCM jacquard elastic waistband with drawcord.

FIT	REGULAR		
SIZES	AD	XS - 2XL	
	YT	XS - XL	

CCM embroidery.

Solid Colors 70% cotton / 30% poly Heather Grey 50% cotton / 50% poly CONTENT

COLORS Black (12), True Navy (T9), Dark Heather Grey (4B)

37

#### **TEAM TRAINING**







19 CHARCOAL

BODY/

INSIDE



FIT SLIM

XS - 2XL

SIZES ΑD

Reflective CCM logo

100% polyester

Black (12), True Navy (T9), Charcoal (19) COLORS







19 CHARCOAL

BODY /

INSIDE

# NEW **JWB4TA MENS** WINDBREAKER

Packable windbreaker with ripstop fabric. The packable design allows you to fold it up to the back pocket. Features zippered pocket on the right side of the wearer, ventilation opening on the back and reflective tape.

Light, warm, highly versatile insulation performs as a stand alone or mid layer resists wind and light weather. Stretch side panels aid ventilation and freedom fit with zippered side pockets.

Reflective CCM logo

FIT

SIZES AD

SLIM

XS - 2XL

100% polyester ripstop 20,000mm water repellent 15,000 g/m2/24h breathability CONTENT

FIT

Black (12), True Navy (T9), Charcoal (19) COLORS





12 BLACK

4B DARK HEATHER GREY

# TSS3TA **SHORT SLEEVE PREMIUM** TRAINING TEE

SIZES S - 2XL ΑD ΥT S - XL

SLIM

Premium short sleeve crewneck training tee made from a soft knit fabric with engineered mesh BODY / INSIDE ventilation, strategically placed where breathability is needed most CCM 3D silicone print.

CONTENT 100% Nylon, 160GSM, Circular knit

Black (12), True Navy (T9), Dark Heather Grey (4B) COLORS

SLIM

S-2XL

XS - XL





12 BLACK

DARK HEATHER GREY

# TLS3TA LONG SLEEVE PREMIUM TRAINING TEE

SIZES ΑD YTLOGO CCM silicone print.

FIT

Premium long sleeve crewneck training tee made from a soft knit fabric with engineered mesh ventilation, strategically placed where breathability is needed most. BODY / INSIDE

CONTENT 100% Nylon, 160GSM, Circular knit

Black (12), True Navy (T9), Dark Heather Grey (4B) COLORS

ũ



# SWV3TA 2 IN 1 **SHORT**



FIT SLIM BASE LAYER UNDERNEATH

SIZES ΑD XS - 2XL

LOGO CCM silicone print.

Outer short: 100% polyester woven fabric Inner short: 86% polyester / 14% Spandex CONTENT with moisture wicking, 200gsm

COLORS Black (12), True Navy (T9), Charcoal (19)



19 CHARCOAL

technology with zippered side pockets. Adjustable BODY/ waistband with drawcord and zipped side pockets. 7" Legging, 6" Short.

Ventilated with moisture-wicking





TLS3TB **LONG SLEEVE PREMIUM** TRAINING HOODIE

FIT SLIM SIZES AD S - 2XL ΥT XS - XL

4B DARK HEATHER GREY

BODY / INSIDE

Premium long sleeve training hoodie made with 99.9% pure metallic silver fiber containing active antimicrobial properties built in to inhibit the growth of bacteriawhich keeps the shirt smelling fresher for longer.

CCM tonal embroidery

93% Polyester / 5% Spandex / 2% Silver (x-static), CONTENT 160GSM

Black (12), True Navy (T9), Dark Heather Grey (4B) COLORS



# TSS2RA **SHORT SLEEVE PREMIUM** TRAINING TEE



FIT SLIM SIZES ΑD S - 2XL ΥT S-XL

BODY/ INSIDE

Premium technical training tee with breathable mesh inserts and Tactical Dry\* technology designed with a raglan sleeve providing more mobility for your resistance training workouts. LOGO CCM 3D silicone print.

CONTENT 88% Recycled polyester/12% Spandex, 190gsm

Black (12), True Navy (T9), Dark Heather Grey (4B) COLORS







# TLS2RA **LONG SLEEVE PREMIUM** TRAINING TEE



FIT	SLIM	
SIZES	AD	S - 2XL
	YT	S - XL

BODY / INSIDE

The long sleeve version of the Premium technical training tee with breathable mesh inserts and with dreathable mesh inserts and Tactical Dry® technology designed with a raglan sleeve providing more mobility for your resistance training workouts. CCM 3D silicone print.

CONTENT 88% Recycled polyester/12% Spandex, 190gsm

Black (12), True Navy (T9), Dark Heather Grey (4B) COLORS







FIT	SLIM	
SIZES	AD	S - 2XL
	YT	S - XL





BODY / INSIDE

The half zip version of the Premium technical training tee with breathable mesh inserts and Tactical Dry® technology designed with a ragian sleeve providing more mobility for your resistance training workouts.

LOGO	CCM 3D silicone print.
CONTENT	88% Recycled polyester / 12% Spandex, 190gsm

Black (12), True Navy (T9), Dark Heather Grey (4B)



# SWV3RB **TEAM WOVEN SHORT**



FIT REGULAR SIZES AD S-2XL ΥT S - XL

INSIDE 19 CHARCOAL

BODY /

Lightweight and quick-drying, made for training and every day with moisture-wicking technology and mesh side panels to keep you dry. Premium exposed CCM jacquard elastic at the back with an adjustable waistband with drawcord and zipped side pockets. 7" inseam length for adult.

CCM reflective rubber print logo.

CONTENT 100% polyester woven fabric.

Black (12), True Navy (T9), Charcoal (19)







**TEAM** TRAINING SHORT

SKN3RA

FIT SIZES

REGULAR ΑD XS - 2XL ΥT XS - XL

Featuring CCM jacquard elastic waistband with adjustable drawcord and open side pockets, the team BODY/ training short makes training day the best day. 7" inseam length INSIDE for adult.

CCM heat transfer logo.

93% polyester / 7% Spandex jersey with moisture wicking, 210gsm CONTENT

SIZES AD

Black (12), True Navy (T9), Dark Heather Grey (4B)



# HSL2RA **TEAM PERFORATED** TRAINING CAP

Lightweight, incredibly breathable structured front panel with perforated BODY back and hook and loop closure.

CCM embroidery logo.

	YT OSFA
CONTENT	54% Polyester / 46% Cotton
OTHER	MOQ 6 units (same sizes / color)
COLORS	Black (12), White (01), True Navy (T9), Grey (9L)

OSFA

#### **TEAM APPAREL AND HEADWEAR**



# PSS3TA FITTED POLO

The fitted polo, made by permanently bonding 99.9% pure metallic silver to the surface of a fiber containing active antimicrobial properties built in to inhibit the growth of bacteria which keeps the shirt smelling fresher for longer. BODY/ INSIDE

FIT SLIM

SIZES AD

XS - 2XL

CCM logo Tonal embroidery

93% Polyester / 5% Spandex / 2% Silver (x-static), CONTENT

Black (12), True Navy (T9) Red (05), Dark Heather Grey (4B)





4B DARK HEATHER GREY



BODY / INSIDE

PSS3TB RELAXED FIT **POLO** 

> The relaxed fit polo, made by permanently bonding 99.9% pure metallic silver to the surface of a fiber containing active antimicrobial properties built in to inhibit the growth of bacteria which keeps the shirt smelling fresher for longer

RELAXED

SIZES ΑD XS - 2XL ΥT S - XL

LOGO CCM logo Tonal embroidery

FIT

SHELL 98% Polyester / 2% Silver (x-static), 160GSM

Dark Heather Grey (4B), Grey Heathered (1F), Heather Navy (5C) COLORS





INSIDE U6 ATHLETIC GREY

BODY /

TSS2TA **TEAM PREMIUM ESSENTIAL TEE** 

> Where style and comfort collide. The essential team tee is blends lightweight and soft for that perfect everyday comfortable fit.

FIT AD - REGULAR / YT - RELAXED

SIZES AD S-2XL ΥT XS - XL

LOGO Printed CCM logo

CONTENT 50% polyester / 25% cotton / 25% rayon

Black (12), True Navy (T9), Athletic Grey (U6) COLORS



# **HSL3TA TEAM SLOUCH ADJUSTABLE**

Relaxed slouch fit with self fabric BODY closure with adjustable metal buckle.

LOGO CCM embroidery. SIZES AD OSFA ΥT OSFA

CONTENT 100% cotton

OTHER MOQ 6 units (same sizes / color)

COLORS Black (12), True Navy (T9), Charcoal (19)







OSFA



Clean design with embroidered BODY CCM logo on the side.

CONTENT

OTHER

CONTENT

LOGO CCM embroidery. 19 CHARCOAL

Black (12), True Navy (T9), Charcoal (19) COLORS





HFX3TA **TEAM TRAINING FLEX CAP** 

SIZES AD S/M, L/XL ΥT OSFA



19 CHARCOAL BODY Lightweight structured flex silhouette.

OTHER MOQ 6 units (same sizes / color)



LOGO CCM embroidery.

COLORS Black (12), True Navy (T9), Charcoal (19), Red (05)

98% Organic cotton / 2% Spandex





05 RED

**HLW3TA TEAM LOW PROFILE ADJUSTABLE** 

SIZES ΑD S/M, L/XL ΥT OSFA



Low profile silhouette with adjustable snap closure.

CCM embroidery.

CONTENT 100% Recycled Polyester

19 CHARCOAL

MOQ 6 units (same sizes / color)

Black (12), True Navy (T9), Charcoal (19) COLORS





HTR2TA **TEAM MESHBACK** 

SIZES AD

OSFA ΥT OSFA

T9 TRUE NAVY

BODY

BODY

Structured cotton front panel, with breathable mesh back panel and adjustable snap closure.

MOQ 6 units (same sizes / color)

54% Polyester / 46% Cotton

4B DARK HEATHER GREY

CCM embroidery logo.

Black (12), True Navy (T9), Dark Heather Grey (4B), Red (05)





# **HPM3TA TEAM POM KNIT** WITH FLEEGE LINER

CONTENT

SIZES AD OSFA ΥT OSFA

Cuffed knit with knitted stripe, a soft BODY polar fleece lining, CCM embroidered logo and topped with a chunky pom.

CCM embroidery.

100% Acrylic Liner: 90% Poly / 10% Wool CONTENT

MOQ 6 units (same sizes / color)

Black (12), True Navy (T9), Dark Heather Grey (4B), Dark Blue (Y5), Red (05)





# HPM3TB TEAM POM KNIT

BODY

LOGO

Jľ	IVINTI		11 O3FA		
embroidered logo a	Cuffed knit with shaker rib, embroidered logo and topped	CONTENT	100% Acrylic		
	with a chunky pom.	OTHER	MOQ 6 units (same sizes / color)		
)	CCM embroidery.	COLORS	Black (12), True Navy (T9), Dark Heather Grey (4B), Dark Blue (Y5), Red (05)		

SIZES AD

OSFA





T9 TRUE NAVY	HCB3TA <b>TEAM</b>
4B DARK HEATHER GREY	CUFFED BEANIE

Cuffed beanie with shaker rib, CCM logo on woven label.	
---	--

SIZES	AD	OSFA	
	YT	OSFA	

CONTENT	100% Acrylic
 OTHER	MOQ 6 units (same sizes / color)
COLORS	Black (12), True Navy (T9), Red (05), Dark Heather Grey (4B), Dark Blue (Y5)







4B DARK HEATHER GREY

BODY /

INSIDE



# FHO2TC **PREMIUM WOMEN'S TECH FLEECE HOODIE**

All new premium tech fleece pullover hoodie combines a breathable soft feel with a modern design built to travel on and off the bus to the rink and gym featuring front pockets and brushed jersey lined hood.

REGULAR

XS - XL SIZES WM

CCM embroidery on top right shoulder provides team embellishment area.

CONTENT 84% polyester/12% Rayon/4% spandex 300GSM

Black (12), True Navy (T9), Dark Heather Grey (4B) COLORS





DARK HEATHER GREY

12 BLACK



BODY / INSIDE

PFP2TB **PREMIUM WOMEN'S TECH FLEECE JOGGER** 

> All new premium tech fleece jogger combines a breathable soft feel with a modern design built to travel on and off the bus to the rink and gym, featuring zippered side pockets with a silicone dipped waistband drawstring

FIT REGULAR

SIZES WM

XS - XL

Strategically positioned embroidered CCM logo.

CONTENT 84% polyester/12% Rayon/4% spandex 300GSM

Black (12), True Navy (T9), Dark Heather Grey (4B) COLORS





# TSS3TB **WOMEN'S CREW NECK TEE**

BODY INSIDE Your favorite go to tee, with soft lightweight fabric to keep you cool, every day, everywhere. FIT SLIM

SIZES WM XS - XL

LOGO CCM print.

CONTENT 50% Polyester/25% Cotton/25% Rayon, 152GSM

COLORS Black (12), True Navy (T9)



# **JWN2TA WOMEN'S WINTER JACKET**

BODY: Women's fit with seam-to-seam

BODY: Women's fit with seam-to-seam post-embellishment zipper. Features zippered pockets, thick rib knit cuffs, reflective tape at back yoke, adjustable hem with bungee and cordlock, adjustable sleeve opening with Velcro, detachable hood with zipper, CCM embossed gros grain tape on shoulder/sleeves.

drop-in pocket with Velcro closure.



REGULAR

FIT SIZES

WM S - XL

Embroidered CCM logo position provides full front and back embellishment zones.

100% Polyester twill with grey film membrane, breathable 5000G/M2/24H, 136GSM 200gsm insulation (body/hood), CONTENT 100gsm in-sulation (sleeves)

INSIDE: microfleece inside collar, zipper Black (12) COLORS for post-embellishment access, inner

BODY / INSIDE



#### TSS2RB **SHORT SLEEVE PREMIUM** TRAINING TEE

Premium technical training tee with breathable mesh inserts and

Tactical Dry® technology designed to provide more mobility for your resistance training workouts.



FIT SLIM

SIZES WM XS - XL

LOGO CCM 3D silicone print.

CONTENT 88% Recycled polyester/12% Spandex, 190gsm

COLORS Black (12), True Navy (T9), Dark Heather Grey (4B)



# SKN2RA **WOMEN'S TRAINING**

training short makes training day the best day.



LOGO

FIT REGULAR

SIZES WM XS - XL

CCM jacquard elastic waistband with adjustable drawcord and open side pockets, the team

CONTENT 100% Polyester tricot 150g

CCM 3D silicone print.

COLORS Black (12)





SLIM

SIZES WM XS - XL

Embroidered CCM logo

SHELL 93% poly 5% spandex 2% silver jersey

FIT

Black (12), True Navy (T9) COLORS



BODY / INSIDE

BODY /

BODY /

INSIDE

Women's fit and grade to accommodate different body types. Performance fabric, breathable and moisture wicking. Silver yarn acts as anti-microbial.





# NEW TSS4RW **WOMEN'S SHORT SLEEVE**

Features circular knit technology with breathability holes integrated to help evaporation, AER-TEC technology and a soft hand feel fabric. Seamless construction for added comfort and

FIT

SLIM SIZES XS - XL

LOGO CCM 3D silicone print

100% nylon, 160GSM, circular knit w/ wicking treatment and quickdry

Black (12), True Navy (T9) COLORS





Features circular knit technology with breathability holes integrated to help evaporation, AER-TEC technology and a soft hand feel fabric. Seamless construction for added comfort and flexibility.

FIT

SLIM SIZES WM XS - XL

LOGO CCM 3D silicone print

100% NYLON, 160GSM, circular knit w/ wicking treatment and quickdry CONTENT

Black (12), True Navy (T9) COLORS

BODY/

INSIDE

BODY / INSIDE





FIT PERFORMANCE COMPRESSION

> SIZES WMXS - XL

CCM heat transfer label

78% recycled poly 22% spandex interlock one side with light peach in 250g/m2. CONTENT

COLORS Black (12), True Navy (T9)

Features a high neck, curve hugging design, racer back, wide elastic under the bust and a doubled layer front. Perforated lining and back insert to help evaporation. Hidden pocket at front chert lining. front chest lining



# PTL4RA **WOMENS TRAINING LEGGINGS**

Features a curve hugging design, a deep cellphone pocket on the side, an adjustable waist and BODY / INSIDE a hidden pocket in the front waistband.

	FIT	PERFORMANCE COMPRESSION					
	SIZES	WM	XS - XL				
LOGO	CCM Heat transfer la						
SHELL	78% recycled poly 22 with light peach in 2	ly 22% spandex interlock one side in 250g/m².					

Black (12), True Navy (T9) COLORS





# SCJ2BA SHORT WITH JOCK/TABS

LOGO Heat transfer.

CONTENT 85% Polyester / 15% Spandex

SIZES AD

S - 2XL S - XL

COLOR Black (12)



# PCJ2BG PANT WITH GEL APPLICATION/JOCK/TABS

SIZES AD S - 2XL ΥT S - XL

Anatomical fit LOGO Heat transfer. Breathable Mesh

Locker Room Hook

Odor Resistant

Writable Name/Number Heat Transfer Label

85% Polyester / 15% Spandex CONTENT

COLOR Black (12)



# **SNC2BMESH NON-COMPRESSION MESH SHORT WITH JOCK/TABS**

SIZES SR

S - 2XL JR S - XL

Athletic fit CONTENT 100% Polyester Breathable mesh

> COLOR Black



# **TNG2BA NECK PROTECTOR** TOP

BNQ and CE Certified Heat transfer. Cut Resistant Neck Comfortable adjustable neck attachment

CONTENT 85% Polyester / 15% Spandex Improved raglan style fit

SIZES SR

SIZES WM

SIZES WM

CONTENT 85% Polyester / 15% Spandex

JR

S - 2XL

XS - XL

XS - XL

XS - XL

COLOR Black (12) Odor Resistant



# SCL2BA WITH JILL/TABS

Includes Pelvic Protector

Moisture wicking fabric

Breathable Mesh LOGO Heat transfer.

Locker Room Hook Odor Resistant

Writable Name/Number Heat Transfer Label

COLOR Black (12)



# PCL2BG **PANT** WITH JILL/TABS

Includes Pelvic Protector

Breathable Mesh

Heat transfer. Locker Room Hook Odor Resistant

CONTENT 85% Polyester / 15% Spandex Writable Name/Number Heat Transfer Label

> COLOR Black (12)



# **SNC2BLMESH NON-COMPRESSION MESH SHORT** WITH JILL/TABS

SIZES WM XS - XL

Anatomical Fit CONTENT 100% Polyester Breathable Mesh

> COLOR Black

# **5000** PRACTICE SERIES

THE QUICKLITE 5000 PRACTICE SERIES IS THE PERFECT GO-TO JERSEY FOR PLAYERS OF ANY AGE. AVAILABLE IN MANY COLORS, THE SIMPLE DESIGN MAKES IT EASY TO EMBELLISH WITHOUT COMPROMISING COLORFASTNESS AND QUALITY.



# 5000 5000

PRACTICE JERSEY

SIZES SR S, M, L, XL, 2XL, INTG, SRG

JR XS, S/M, L/XL, G

FEATURES

V-neck collar keeps its shape after wash and wear Consistent fit through all styles Woven neck tape & size label Embroidered CCM

FABRIC

100% polyester, 135gsm QLT knit



**COLOR OPTIONS** 





09 - NAVY

78 - MYSTIC GREY


12 - BLACK

# **7000** PRACTICE SERIES

#### **AER-TEC THERMOREGULATION**

ENGINEERED WITH CCM'S INNOVATIVE AER-TEC THERMOREGULATION SYSTEM, THE QUICKLITE 7000 PRACTICE SERIES JERSEY HAS BEEN DESIGNED TO MAXIMIZE THE SCIENTIFICALLY PROVEN BENEFITS OF THERMOREGULATION. PREMIUM FABRICS AND KEY VENTILATION INSERTS KEEP YOU FEELING COOL AND COLLECTED, SO YOU CAN FOCUS ON WHAT REALLY MATTERS. EASY TO EMBELLISH AND COMES IN AN EXTENSIVE NUMBER OF COLORS.

- HIGH PERFORMANCE, BREATHABLE FABRIC
- MESH INSERTS IN KEY HOT SPOTS FOR HIGHER VENTILATION
- **ERGONOMIC ARM**
- MOISTURE WICKING
- **OPTIMAL & COLORFASTNESS** SNAG RESISTANCE









# **PRACTICE JERSEY**

SIZES SR S, M, L, XL, 2XL, INTG, SRG

XS, S/M, L/XL, G

FEATURES

7000

Next generation stretch collar for added comfort AER-TECH

Consistent fit through all styles Woven neck tape & size label Embroidered CCM (front and back)

FABRIC

100% polyester, 165gsm Mid-weight QLT knit



11 - KELLY GREEN

13 - DARK GREEN

10 - SKY BLUE

08 - ROYAL

05 - RED



09 - NAVY

78 - MYSTIC GREY

12 - BLACK



SR 30" SX7000 INT 27" **SX7000** JR 24" PRACTICE SOCK YT 22"

**AER-TEC** 

100% polyester, 195gsm High performance, breathable QLT knit

**FEATURES** AER-TECH

Two Velcro fasteners keep sock in place

Interlock inserts for better stretch, comfort and mobility

Interlock ankle holds pads, enhances fit and maintains shape

CCM embroidered logo

COLOR OPTIONS

01 - WHITE 04 - ORANGE 11 - KELLY GREEN 12 - BLACK 13 - DARK GREEN

05 - RED 08 - ROYAL 09 - NAVY

20 - SUNFLOWER 78 - MYSTIC GREY

10 - SKY BLUE



SX5000 **SX5000 TUBE SOCK** 

INT 27" JR 24" YT 22"

SR 30"

**FABRIC** 

100% polyester, 200gsm

FEATURES •

- Two Velcro fasteners keep sock in place
- High performance fabric
- Resistant to snags
- CCM embroidered logo

COLOR OPTIONS

01 - WHITE 12 - BLACK 05 - RED

08 - ROYAL

20 - SUNFLOWER 78 - MYSTIC GREY

09 - NAVY



**S100P S100P**  SR 28" INT 24"

JR 20" KNIT PRACTICE SOCK YT 18"

**FABRIC** 

100% polyester

**FEATURES** 

- Elasticized ankle holds pads and enhances fit
- CCM woven sizing label

#### **SOCK COLOR REFERENCES**



# **8000** GAME SERIES

WANT THE PRO LOOK WITHOUT THE PRO PRICE TAG? MADE FROM HIGH PERFORMANCE FABRIC WITH SUPERIOR VENTILATION AND AN ERGONOMIC ARM FIT, THE QUICKLITE 8000 GAME SERIES DELIVERS.

- HIGH PERFORMANCE, BREATHABLE FABRIC
- DOUBLE SHOULDERS
- MESH INSERTS FOR SUPERIOR VENTILATION
- ERGONOMIC ARM
- TACTICAL DRY MOISTURE WICKING
- OPTIMAL COLOR FASTNESS & SNAG RESISTANCE



8000 **8000** GAME JERSEY

SIZES

SR S, M, L, XL, 2XL, INTG, SRG

JR XS, S/M, L/XL, G

**SX8000 SX8000**GAME SOCK

INT 27" JR 24"

SR 30"

YT 22"

S100PT S100PT KNIT GAME SOCK

JR 20" YT 18"

SR 28"

FABRIC

100% Polyester, 165gsm Mid-weight QLT knit

FEATURES •

- Next generation stretch collar for added comfort
- Tactical Dry moisture wicking
- Double shoulders for durability
- Consistent fit through all styles
- 31 NHL team patterns available
- Woven neck tape & size label
- Embroidered CCM (front and back)

FABRIC

100% polyester, 195gsm QLT knit

FEATURES

- Tactical Dry moisture wicking
- Two Velcro fasteners keep sock in place
- Interlock inserts for better stretch, comfort and mobility
- Interlock ankle holds pads, enhances fit and maintains shape
- 31 NHL team patterns available
- CCM embroidered logo

FABRIC

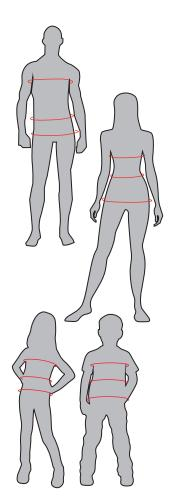
100% polyester

FEATURES

- Elasticized ankle holds pads and enhances fit
- 31 NHL team patterns available
- CCM woven sizing label





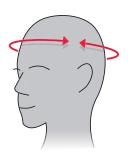


APPAREL - MEN BODY MEASUREMENTS (measurements shown are in inches)							
ALPHA SIZE	XS	S	М	L	XL	2XL	3XL
CHEST CIRCUMFERENCE	33-35	36-38	39-41	42-44	45-48	49-52	53-58
WAIST CIRCUMFERENCE	26-28	29-31	32-34	35-38	39-43	44-48	49-53
HIPS CIRCUMFERENCE	32-34	35-37	38-40	41-44	45-48	48-52	52-56

NUMERIC SIZE	28	30	32	34	36	38	40
WAIST CIRCUMFERENCE	29.5	31.5	33.5	35.5	37.5	39.5	41.5

APPAREL - WOMEN BODY MEASUREMENTS (measurements shown are in inches)								
ALPHA SIZE	XS	S	М	L	XL			
CHEST CIRCUMFERENCE	30-32	33-35	36-38	39-41	42-44			
WAIST CIRCUMFERENCE	23-25	26-28	29-31	32-34	35-38			
HIPS CIRCUMFERENCE	33-35	36-38	39-41	42-44	45-48			

APPAREL - YOUTH BODY MEASUREMENTS (measurements shown are in inches)							
AGE GROUP / SIZE	3-5 / 2XS / 110	5-7 / XS / 120	7-9/8/130	9-11 / M/140	11 - 13 / L / 150	13 - 15 / XL / 160	
CHEST CIRCUMFERENCE	24-25	25-26	26-27	27-29	29-31	31-34	
WAIST CIRCUMFERENCE	22-23	23-24	24-25	25-27	27-28.5	28.5-30	
HIPS CIRCUMFERENCE	25-26	26-27	27-28.5	28.5-31	31-32.5	32.5-34	



MEASUREMENT FOR ADULT HEADWEAR							
THOUSE	СМ		HAT SIZE				
INCHES	Gri	FITTED	FLEX	ADJUSTABLE			
20 1/8	51.1	6 3/8					
20 1/2	52	6 1/2					
20 7/8	53	6 5/8		ONE SIZE YT			
21 1/4	53.9	6 3/4	YOUTH	(OSFA)			
21 5/8	54.9	6 7/8					
22	55.9	7					
22 3/8	56.8	7 1/8	S/M				
22 3/4	57.8	7 1/4					
22 1/8	58.7	7 3/8		ONE SIZE AD			
23 1/2	59.7	7 1/2	L/XL	(OSFA)			
23 7/8	60.6	7 5/8					
24 1/4	61.6	7 3/4					
24 5/8	62.5	7 7/8	XL/XXL				
25	63.5	8 1/4					

Body sizing: Size specifications are based on body sizing measurements. Use this size chart as a guideline when ordering, allow enough room for ease of movement. Sleeve Length: Measure from the center back of the neck, over the point of shoulder and down the outer side of the arm to the wrist bone. Chest: Measure just under the arms. Waist: Loosely measure the narrowest dircumference of the waist. Size charts are for reference only. Fit may vary depending on the construction and materials.

# **APPAREL FEATURES**



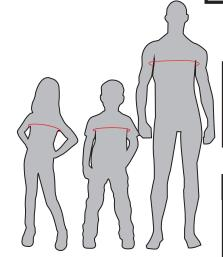
Put sweat in it's place Tactical Dry wicks moisture away from your skin, helping you stay drier and comfortable.



Your body is an amazing heat source Tactical Degree traps body heat and sweat escape.



Stay cool and comfortable Tactical Cool uses ventilation, moisture management and fabric construction to help aid the release of heat.



GAMEWEAR	- SR BOD	Y MEASUR	EMENTS	(measurements shown are in inches)				
ALPHA SIZE	XX2	XS	S	М	L	XL	2XL	3XL
CHEST CIRCUMFERENCE	31-32	33-35	36-38	39-41	42-44	45-48	49-52	53-58
PLAYER JERSEY SIZE	S	S	S	М	L	XL	2XL	2XL
GOALIE JERSEY SIZE	JR	JR	INT	INT	SR	SR	SR	SR

GAMEWEAR - YOUTH BODY MEASUREMENTS (measurements shown are in inches)						
AGE GROUP / SIZE	3-5 / XXS	5-7 / XS	7-9 / S	9-11 / M	11-13 / L	13-15 / XL
CHEST CIRCUMFERENCE	24-25	25-26	26-27	27-29	29-31	31-34
PLAYER JERSEY SIZE	XS	XS	S/M	S/M	L/XL	L/XL
GOALIE JERSEY SIZE	JR	JR	JR	JR	JR	JR



#### B45036 / B45032 **CCM 450 PLAYER ELITE CARRY BAG**

Wide mesh laundry pocket with zipper.

Reinforced webbed side and end handles.

NATERIALS	Heavy-duty water-resistant pro tarpaulin construction.	ACCESSORIES	Accessory pocket inside / Player ID pocket
COMPARTMENTS	One main compartment with additional accessory pocket at end.	LOGO	Oversized chrome CCM logo
IANDLES	Reinforced webbed side handles with non-slip silicone grip + end handles.	COLORS	Black <b>NEW</b> Navy

SIZES 36" L X 20" H X 20" W (VOLUME: 11,600 INCH³)

SIZES 32" L X 20" H X 15" W (VOLUME: 9,600 INCH3)

32" L X 18" H X 18" W (VOLUME: 8,695 INCH<sup>3</sup>)



# BTPRO32 / BTPRO30 **PRO TEAM BAG**

30" L X 18" H X 15" W (VOLUME: 8,100 INCH3) Internal mesh accessory pocket with zipper / Player ID pocket MATERIALS ACCESSORIES Pro heavy-duty water-resistant tarpaulin. Black/White, Both side panels blank so you can proudly display your team logo. EXTERIOR COLORS Navy/White, Black/Red HANDLES



# BTCORE32 **PRO CORE BAG**

SIZES 32" L X 20" H X 15" W (VOLUME: 9,600 INCH³) Reinforced webbed handles at MATERIALS HANDLES Pro-quality 600D polyester construction. COMPARTMENTS 2 large internal accessory pockets. ACCESSORIES Player ID pocket One removable side panel so you can proudly display your team logo. EXTERIOR COLORS Black, Navy, Red



# BSPPRO24

TEAM S	SPORT BAG	SIZES 24" L X 14" H X 14" W (VOLUME: 4,704 INCH <sup>2</sup> )		
MATERIALS	Pro heavy-duty water-resistant tarpaulin.	HANDLES	Reinforced webbed straps with adjustable and removable shoulder strap.	
COMPARTMENTS	Oversized end pockets.	ACCESSORIES	Player ID pocket	
EXTERIOR	Back panel blank so you can proudly display your team logo.	COLORS	Black	



# NEW BDF32A **TRAVEL DUFFLE BAG**

SIZES 21.5" L X 12" H X 11" W (VOLUME: 45 L)

900D polyester/PU construction

Inside compartments and accessory pockets. Includes a toiletry bag. Fits as a carry on.

Easily fixed on a luggage handle, adjustable and removable crossbody strap with branded padding and a comfortable round handle with Velcro. It can be used as a handbag, shoulder bag and crossbody bag.

COLORS Black



# **BSPORT SPORT BAG**

MATERIALS

HANDLES

COMPARTMENTS

24" L X 13" H X 12" W (VOLUME: 3,744 INCH³) SIZES

MATERIALS Player ID pocket 600D polyester construction. One main compartment + oversized end pockets. COMPARTMENTS COLORS Black Webbed handle with padded Uni-Grip + removable and adjustable shoulder strap. HANDLES



# **BPREMBP** PREMIUM BACKPACK

**SIZES** 13" W X 19" H X 6.5" D

MATERIALS	Premium tarpaulin & 840D ripstop polyester construction.	EXTERIOR	Large front panel blank so you can proudly display your team logo.
COMPARTMENTS	Spacious main compartment + padded side laptop pocket + accessory pocket.	ACCESSORIES	Padded straps and back.
ACCESSORIES	Internal mesh accessory pocket with zipper + two side water bottle pockets	COLORS	Black



# BTMBP18 **TEAM BACKPACK**

**SIZES** 12" W X 19" H X 7.5" D

MATERIALS	600D ripstop polyester construction.	HANDLE	Padded straps and back.
COMPARTMENTS	Spacious main compartment + accessory pockets.	LOGO	Front panel blank so you can proudly display your team logo.
INTERIOR	Padded laptop sleeve.	COLORS	Black



# **BPUCKD DELUXE PUCK BAG**

**SIZES** 11" L X 13" H X 9" W

MATERIALS	1680D polyester construction with foam-insulated liner.	HANDLES	Adjustable & removable strap with non-slip foam pad.
COMPARTMENTS	Holds approximately 60 pucks.	COLORS	Black



# BPUCK10 **PUCK BAG**

SIZES 10" L X 10" H X 10" W

MATERIALS	600D polyester construction.	HANDLES	Adjustable & removable shoulder strap with non-slip pad.
COMPARTMENTS	Wide zipper opening.	COLORS	Black



# **BTMSTW** TEAM WHEELED STICK BAG SIZES 77"LX 10"H X 15"W

MATERIALS	Heavy-duty water-resistant tarpaulin.	HANDLES	Easy-to-carry strap.
WHEELS	All-terrain wheels.	COLORS	Black
COMPARTMENTS	Holds 70+ player sticks		



# **BSTICKA STICK BAG**

**SIZES** 74" L X 14.5" H

MATE	RIALS	Heavy-duty polyester.	HANDLES	Easy-to-carry strap.
COM	PARTMENTS	Holds 2 sticks.	COLORS	Black